# Nigeria - Child Protection Sub Working Group (CPSWG)

HRP Indicators Progress Monitoring Dashboard – May

**Child Protection Sub** Working Group - Nigeria Child Protection

HRP 2018 summary:

People in need: 2.9 million

Targeted People: 1 million

## **Implementation and Coverage:**

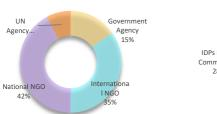
**12** Leading Organizations **25** Implementing Organizations

People reached in 2018: 498.623 49% female

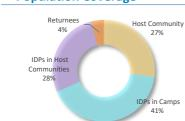
Children reached in 2018: 387.721 47% gilrs

49% Progress Against HRP 2018:

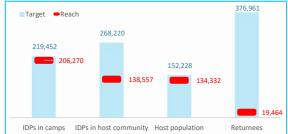
#### Type of Partners



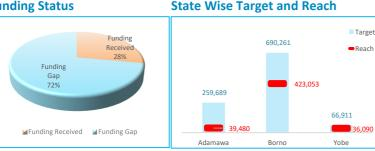
## **Population Coverage**



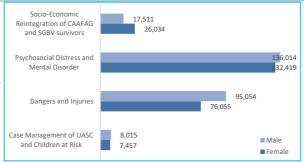
## **Population Coverage Target & Reach**



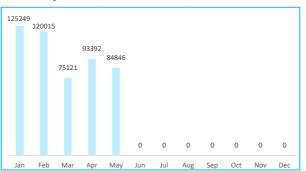
## **Funding Status**



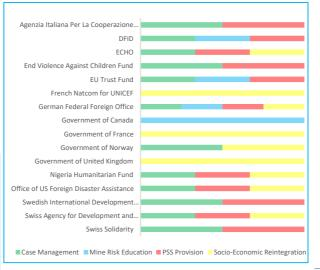
#### **Beneficiaries by CP Core Commitments**



#### Monthly Trend (Individuals Reached)



## **Donors contribution by CP Core Commitments**



#### **Key Figures**

### Progress for HRP Indicators, Jan - May, 2018

- /	0-	3	
	256,438	Psycho-Social Support, life skills and/or livelihood support provided to children, adolescents and caregivers	33%
	46,912	Raise awareness on child care, protection and grave child rights violations of community members and	25%
	171,109	Mines Risk Education	68%
	12,064	Integrated case management services provided to UASC and children with	80%

Reunification of UASC with their 291 families

other protection risks

18%

Alternative care arrangements & **2.109** follow-up of UASC and children with other protection risks

Socio-economic assistance for

39%

26%

**2.758** reintegration of former CAAFAGs or those returning from captivity

Socio-economic assistance for 2.289 reintegration for SGBV survivors

33%

## **Donor Agencies**



## **Leading / Implementing Agencies**



For information, please contact: